

Migration Scaling Methodology

Version:

Date:

Classification:

3.0 6 June 2019 DCC Public



Migration Scaling Methodology

V4.0 Draft for Consultation

Filename: MSM_V40_document_draft_delta_V30 Date: 21 August July 2020 Version: 4.0 (draft for consultation) Author: consultations@smartdcc.co.uk Classification: DCC Public

Table of Contents

1.	Introduction	4
2.	Context / Background	4
3.	Assumptions	4
4.	Algorithm - Overview	5
5.	Algorithm - Detail	7
	 5.1. Constraints	7 7 8 8 8 8 8 8 8 9
6.	 Worked Examples 6.1. No Scaling 6.2. DCC Reduced Capacity 6.3. S1SP Reduced Capacity 6.4. SMSO Reduced Capacity 	11 11 12
7.	Implementation	14
8.	Macro Enabled Microsoft Excel Workbook	15
9.	Migration Demand Commitment File	18



In accordance with Clause 4.11 of the Transition and Migration Approach Document (TMAD) Appendix AL of the Smart Energy Code (SEC), the Data Communications Company (DCC) is required to prepare this document; \pm the Migration Scaling Methodology, which (MSM). The MSM prescribes the allocation of the DCC's system capacity against each Responsible Supplier's Daily Migration Demand where the DCC expects that a capacity constraint will arise.

In accordance with Clause 4.12 of the TMAD, the DCC is required to consult stakeholders regarding the content of this document and publish the completed document on the DCC's website. Furthermore, following initial publication, this document may only be amended following stakeholder consultation.

Capitalised terms in this document have the meaning set out in TMAD or, if not defined in TMAD, the SEC.

2. Context / Background

Many energy suppliers have and are continuing to installinstalled first generation smart devices (known as SMETS1 Device Model Combinations (DMCs)) across Great Britain. However, SMETS1 Devices installed by an energy supplier are not always interoperable with and supported by another energy supplier's systems, therefore if an energy consumer decides to switch suppliers their installation may stop functioning in smart mode. The DCC has developed a plan and designed a solution for the enrolment and adoption of such Devices into its network. It will provide important shared benefits for industry and consumers; particularly the ability for all SMETS1 customers to maintain their smart services following a decision to switch supplier.

The plan to enrol and adopt SMETS1 Devices requires DCC to set out the approach for migrating SMETS1 Installations into the Modified DCC Total System. The detailed technical and procedural requirements of this approach are set out in the TMAD.

The focus of this document is the Migration of Active Meters, it is, however, important to note that the DCC is required to prioritise <u>migration of</u> Dormant Meters <u>overbefore</u> Active Meters in accordance with Clause 4.24 of the TMAD.

Given this requirement, the DCC reasonably envisages that it may have technical constraints on the supply of migration capability for Active Meters such that the aggregate Daily Migration Demand for all Responsible Suppliers may not be satisfied on every day i.e. the Daily Migration Demand Commitment will need to set at a figure lower than the requested Daily Migration Demand for one or more Responsible Suppliers on one or more days.

3. Assumptions

This version of the document applies for <u>all operating capabilities.</u>

<u>Constraints may arise within the Initial Operating Capability (IOC). Consistent with Clause 4.12</u> of <u>DCC system at three key points across</u> the TMAD, DCC will review this document and reflect any

DCC Public

Page 4 of 19 DCC Public : Migration Scaling Methodology V4.0 (draft for consultation)

4

Data Compunications red necessary for each of the Middle Operating Capability (MOC) and the Company rating Capability (FOC).value chain as presented in Figure 1 below.

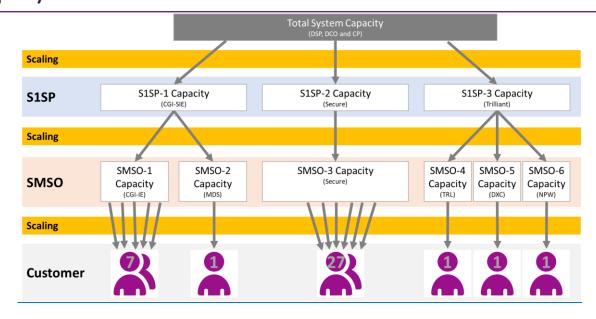


Figure 1 – Migration Service Provider Overview

Each Responsible Supplier may submit a Migration Authorisation (MA) file, related solely to Active Meters to the DCC to identify the <u>Devices-SMETS1 Installations</u> to be Migrated. These Devices <u>within each SMETS Installation</u> will be identified by the Meter Point <u>AccessAdministration</u> Number (MPAN) (for the electricity meter) and Meter Point Reference Number (MPRN) (for the gas meter). However, given that the migration needs to be performed on all Devices associated with a single SMETS1 Communications Hub Function (CHF) at the same time (i.e. applied via technical changes to the SIM within the electricity meter), the DCC's approach to these matters is based on SMETS1 Installations. Thus, migration demand is measured in SMETS1 Installations per day and the capacity constraints are assumed to be daily and to apply to SMETS1 Installations.

4. Algorithm - Overview

This document sets out a two-stagean algorithmic approach to allocating migration capacity in the event that the total Migration Daily Demand exceeds the DCC's available capacity-, based on the following stages:

- flat scaling up to the minimum; and
- weighted by Supplier demand subject to S1SP and SMSO constraints.

Flat scaling is applied up to a minimum allocation threshold and demand weighted scaling applied for quantities over the minimum allocation threshold. The scaling is a daily process i.e. each day is considered independently. Furthermore, the algorithm is applied separately to eachacross S1SP (y) and SMSO₇ (x).

Allocations up to the minimum allocation threshold are intended to fulfil any Daily Migration Demand for a few SMETS1 Installations, thus supporting migration establishment activities for each Responsible Supplier and not impacting the smallest suppliers with limited numbers of

DCC Public

Page 5 of 19 DCC Public : Migration Scaling Methodology V4.0 (draft for consultation)

Corstitutions The minimum allocation also avoids the situation where a very small Daily **Consideration** Demand is reduced, thereby limiting the scope for any mop-up activities to be interrupted and also providing a degree of protection to any pilot phases. The demand weighted scaling element reduces Daily Migration Demand equitably in proportion to demand<u>by the ratio</u> <u>between</u> overall <u>residual capacity and overall residual demand</u> and scale down will impact Daily Migration Demands equitably based on relative demand. <u>Residual capacity in this context means</u> <u>remaining capacity after accommodating the minimum allocations, and residual demand means</u> <u>total Daily Migration Demand after taking into account the minimum allocations. This scaling is,</u> <u>however, subject to potential further constraints imposed by limitations on individual SMSOs(x) or</u> <u>S1SPs(y).</u>

The algorithm requires DCC to prescribe a minimum allocation threshold parameter, D_{MIN} , measured in SMETS1 Installations. D_{MIN} is a static input which is intended to give an element of priority to Responsible Suppliers with low demand requirements. The minimum allocation threshold (D_{MIN}) is set at 100 SMETS1 Installations per day on this basis this should determined by DCC based on experience and stakeholder engagement. The value of D_{MIN} is a small integer value as to allow for any expected operational pilots with a restricted quantity to be undertaken on an unhindered basis by Responsible Suppliers. The current value of D_{MIN} is published on the DCC website¹ from time to time.

As per Clause 4.8 of TMAD, each Responsible Supplier expresses their demand to migrate SMETS1 Installations comprising Active Meters operated by a specific SMSO for the relevant week four weeks in the future as an integer value for each day (disaggregated by Electricity Distributor) expressed as Daily Migration Demand in the TMAD. This information is provided by 10:00 hours each Tuesday as per Clause 4.8 (a) of TMAD. Because each SMSO maps to a single S1SP, whilst suppliers submit values of d(x,i) these can be, and are, treated as values of d(y,x,i). Thus, the demand input is $d_{ir}d(y,x,i)$, for each Responsible Supplier's requirement, measured in SMETS1 InstallationsSupplier.

 $\frac{d_i d(y,x,i)}{d_i d(y,x,i)}$ is the Daily Migration Demand (aggregated across Electricity Distributors) for each Responsible Supplier (i) (identified by its EUI-64 number) for i=1 to n.each SMSO(x) and each S1SP(y).

define the demand for each SMSO(x) related to S1SP(y) (dSMSO(y,x)), and the total demand for each S1SP(y) (dS1Sp(y)) as

 $dSMSO(y,x) = \sum_{\forall i} d(y,x,i)$

 $dS1SP(y) = \sum_{\forall x \text{ in } y} dSMSO(y,x)$

In the case where a Responsible Supplier has multiple EUI-64 numbers, it will be required to submit a separate Daily Migration Demand requirement in relation to each EUI-64 number that it will subsequently use when submitting Migration Authorisations for the same Migration Week.

For each day on which DCC is considering commencing Migration Authorisations, the DCC determines C_{TOT} the total envisaged capacity of Migration Authorisations that the DCC can

¹ See https://www.smartdcc.co.uk/document-centre/tmad-child-documents/

DCC Public

Data

Page 6 of 19 DCC Public : Migration Scaling Methodology V4.0 (draft for consultation)

Communications net of planned migration for Dormant Meters because dormant demand is **Completelys** the priority as described in Clause 4.24 of TMAD. C_{TOT} isn't a fixed value; it will change based on planned Dormant Meter Migrations as well as for changes in system capacity / operational performance experience. In the circumstances that the DCC is fully committed to migrating Dormant Meters on a day then C_{TOT} would be zero. C_{TOT} represents an upper limited on the total of Daily Migration Demand Commitment for all Responsible Suppliers. <u>There is also a</u> <u>need to apply the same approach to determine the capacity to each SMSO and S1SP</u>.

 C_{TOT} is DCC's total capacity for Active Meters as determined by DCC.

totSMSO(y,x) is DCC's total capacity for each SMSO(x) associated with S1SP(y)

totS1SP(y) is DCC's total capacity for each S1SP(y)

The objective of the algorithm is to determine $e_{iC}(y,x,i)$ measured in SMETS1 Installations where

 $c_{iC}(y,x,i)$ is the Daily Migration Demand Commitment (which is not dis-aggregated by Electricity Distributor) allocated by the algorithm to each Responsible Supplier for (i=1) related to $n_{iS}MSO(x)$ and S1SP(y).

Within each week, the DCC will calculate the daily total of Daily Migration Demand and determine days where the total demand exceeds the DCC's expected total capacity for all Daily Migration Demand Commitment.

In circumstances where the daily total of Daily Migration Demand is less than total capacity, then no scaling is required and thus no further action is required. For days where demand exceeds capacity, the DCC will perform the necessary calculations and provide a Daily Migration Demand Commitment to each Responsible Supplier by 10:00 hours each Tuesday as per Clause 4.8 (b) of TMAD.

The DCC will also provide a summary report by 17:00 hours each Tuesday as per Clause 4.8 (c) of TMAD.

5. Algorithm - Detail

5.1. Constraints

Data

There are a number of constraints in relation to the capacity allocation as set out in the following sub-sections.

5.1.1. DCC Capacity

Allocation to must not exceed overall DCC capacity.

 $\sum_{\forall y,x,i} c(y,x,i) \leq C_{\text{TOT}}$

5.1.2. S1SP Capacity

Allocation for each S1SP must not exceed their capacity

DCC Public

Page 7 of 19 DCC Public : Migration Scaling Methodology V4.0 (draft for consultation)

7

5.1.3. SMSO Capacity

Allocation for each SMSO related to a particular S1SP must not exceed their capacity

 $\forall x, y, cSMSO(y, x) \leq totSMSO(y, x)$

where $cSMSO(y,x) = \sum_{\forall i} c(y,x,i)$

5.1.4. Demand requirements

Allocation must not exceed demand for each Responsible Suppler

 $\forall i, c(y,x,i) \leq d(y,x,i)$

5.1.5.2. No Scaling

If supply exceeds demand<u>and none of the constraints in Section 5.1 are breached</u>, then no scaling is needed. Each supplier is allocated a level of Daily Migration Demand Commitment equal to their Daily Migration Demand and no further algorithmic processing is required i.e.

łf

 $\sum_{i=1...n} (-d_i) \leq C_{TOT}$

Then

 $\frac{c_i = d_i}{\forall y, x, i, c(y, x, i) = d(y, x, i)}$

5.2.5.3. Flat Scaling Stage

The <u>If scaling is required, the</u> first stage of the algorithm allocates capacity <u>equally to each</u> <u>Responsible Supplier (i)</u> up to the <u>minimum allocation threshold parameter equally.</u> <u>D_{MIN} value</u>.

fc(y,x,i) is the capacity allocated to Responsible Supplier (i) for SMSO (x) and S1SP (y) from the flat scaling stage.

In the circumstances that there is insufficient supply such that all <u>suppliersResponsible Suppliers</u> can't be allocated up to the minimum allocation threshold parameter (D_{MIN}) then the <u>minimumtheir</u> allocation threshold parameter is scaled down <u>equally</u> for the day to an adjusted minimum allocation threshold parameter (AD_{MIN}) each supplier allocated the lowervia the following steps.

FS Step (1) $\forall y, x, i$, set the value of their demand, and the adjusted minimum. fc(y, x, i) to zero

łf

DCC Public

Page 8 of 19 DCC Public : Migration Scaling Methodology V4.0 (draft for consultation)

Communications..(min(d;, DMIN)) > CTOT

Data

Company Then set AD_{MIN} at Increase the maximum integer value that satisfies this equation

$\sum_{i=1...n} (\min(d_i, AD_{MIN})) \leq C_{TOT}$

FS Step (2)	and fc+ is the capacity allocated to of fc(y,x,i) by 0.1 for each Responsible
	Supplier i from the flat scaling stage for i=1 to n as(i) where:

- a. f_{c_i} = the increase will not lead to any constraints in Section 5.1 being breached; and
- a.b. $fc(y,x,i) \leq min(d_i, AD_{MIN}d(y,x,i), D_{MIN})$

else

fc, is the capacity allocated to Responsible Supplier i from the flat scaling stage for i=1 to n as

 $f_{c_i} = min(d_i, D_{MIN})$

FS Step (3) Demand-repeat FS Step (2) until no further increments are possible.

NB these increment steps do not stop when a constraint is first breached for any Responsible Supplier (i), rather they are repeated excluding any Responsible Supplier already at a constraint.

5.3.5.4. Weighted Scaling Stage Allocation by Supplier

For the secondfinal stage of the algorithm, the total remaining capacity is calculated following adjustment for any allocation from the flat scaling stage. as wc(y,x,i).

The total remaining capacity is then allocated on a demand weighted basis based on remaining demand share- (i.e. subtracting fixed allocation from demand) such that

łŧ

$F \forall y, x, i_{=1...p} (f_{G_i}) \leq C_{TOT}$

WA Step (1) Then, set we as the capacity allocated value of wc(y,x,i) to zero

WA Step (2) Increase the value of wc(y,x,i) by $0.1 \times FACTOR(y,x,i) \div (\sum_{\forall y,x,i} FACTOR(y,x,i))$ for each Responsible Supplier i from the demand weighted scaling element for i=1(i) where:

- a. FACTOR(y,x,i) = $(d(y,x,i) fc(y,x,i)) \div (\sum_{\forall y,x,i} d(y,x,i) fc(y,x,i))$; and
- a.b. the increase will not lead to n calculated as any constraints in Section 5.1 being breached; and

 $W_{C_i} = (C_{TOT} - \sum_{i=1}^{n} (f_{C_i})) \times (d_i - f_{C_i}) \div (\sum_{i=1}^{n} (d_i - f_{C_i}))$

DCC Public

Page 9 of 19 DCC Public : Migration Scaling Methodology V4.0 (draft for consultation)

Communications

Else, set wei as the capacity allocated to Responsible Supplier i from the demand weighted scaling element for i=1 to n as

₩Ci = 0

WA Step (3) repeat WAS Step (2) until no further increments are possible.

<u>NB these increment steps do not stop when a constraint is first breached for any Responsible</u> <u>Supplier (i), rather they are repeated excluding any Responsible Supplier already at a constraint.</u>

5.4.5.5. Overall Allocation

Data

Company

Where Once scaling ishas been applied, the Daily Migration Demand Commitment for each Responsible Supplier, c;, is (i) related to S1SP(y) and SMSO(x) is , c(y,x,i), calculated as the flat capacity (fc(y,x,i)) plus the scaled capacity for i=1 to n(wc(y,x,i)). NB c(y,x,i) is rounded down to an integer value.

 $\frac{c_i = fc_i + wc_i}{c(y, x, i) = fc(y, x, i) + wc(y, x, i)}$

6. Worked Examples

ThreeFour illustrative scenarios are present for differing levels of capacity against the same demand from the Responsible Suppliers for a single day based on a minimum allocation threshold of <u>10050</u> SMETS Installations per day without a breakdown by Electricity Distributor or SMSO.

The first scenario has no constraints and demand is fully met. The <u>constraint increases</u><u>constraints</u> <u>increase</u> in the <u>second and third scenario</u><u>subsequent scenario</u> and thus demand commitment is scaled appropriately.

DCC Public



he first scenario is presented in Figure 12 below, setting out a base case where no scaling is

	100		arameter	reshold p	demand th	1inimum (D _{MIN} -N			
	1,200		Demand)	Dormant	excluding	Capacity	C _{TOT} - DCC's Total			
	1,100		Demand	Tota						
	NO		Shortfall?							
	100		Vinimum	Adjusted I	AD _{MIN} -					
	-		Total Remaining Capacity							
	1,100		and Total	ated Dem	Alloc					
				,						
7	6	5	4	3	2	1	Responsible Supplier			
7	6	2	150	1	294	640	d _i - Energy suppliers' demand			
7	6	2	100	1	100	100	fc _i - Flat Scaling Allocation			
C	0	0	50	0	194	540	Remaining Demand			
C	0	0	50	0	194	540	WC _i - Demand Weighted Allocation			
7	6	2	150	C _i - Total Commitment Allocation 640 294 1 150						
0%	0%	0%	0%	0%	0%	0%	Percentage of reduction			

required because capacity is sufficient to meet the aggregated demand from all Responsible Suppliers.

D _{MIN} -Min	imum de	mand thr	eshold pa	arameter		50	
			Total	Demand		730	
		Allocat	ted Dema	and Total		730	
C _{TOT} - DCC's Total Capacity				1000			
(NB excluding Dormant Demand)				1000			
S1SP (y)		1		2			
totS1SP(y) - S1SP capacity		500			50	00	
SMSO(x)		1	2	65	3	4	
totSMSO(x) - SMSO capacity	2	50	250	50	00	50	0
Responsible Supplier (i)	1	2	3	4	5	6	7
d(y,x,i) - Energy suppliers' demand	152	30	75	172	77	99	125
fc(y,x,i) - Flat Scaling Allocation	50	30	50	50	50	50	50
wc(y,x,i) - Demand Weighted Allocation	102	0	25	122	27	49	75
c(y,x,i) - Total Commitment Allocation	152	30	75	172	77	99	125
Percentage of reduction	0%	0%	0%	0%	0%	0%	0%

NB all numbers are "*SMETS1 Installations*". The data is illustrative and has some adjustments for rounding.

Figure 2 – SCENARIO 1 - Base Case - No Scaling

6.2. DCC Reduced Capacity

Figure $\frac{23}{23}$ presents a second scenario where there is sufficient capacity such that each Responsible Supplier can be allocated the minimum level but some scaling is required above the minimum.

DCC Public

Page 11 of 19 DCC Public : Migration Scaling Methodology V4.0 (draft for consultation)

Data	unications								
Compa		/linimum (demand th	nreshold p	arameter		100		
Comp	с _{тот} - DCC's Total	Capacity	(excluding	Dormant	Demand)		800		
				Tota	l Demand		1,100		
					Shortfall?	YES			
		Minimum		100					
			Total	Remaining	g Capacity		484		
			Alloc	ated Dem	and Total		800		
	Responsible Supplier	1	2	3	4	5	6	7	
	d _i - Energy suppliers' demand	640	294	1	150	2	6	7	
	fc _i - Flat Scaling Allocation	100	100	1	100	2	6	7	
	Remaining Demand	540	194	0	50	0	0	0	
	WC _i - Demand Weighted Allocation	333	120	0	31	0	0	0	
	C _i - Total Commitment Allocation	433	220	1	131	2	6	7	
	Percentage of reduction	(32%)	(25%)	0%	(13%)	0%	0%	0%	
	NB all numbers are "SMETS1 Install	ations ". The	e data is illust	rative and h	as some adju	stments for i	rounding.		

D _{MIN} -Min	imum de	mand thr	eshold pa	arameter		50		
			Total	Demand		730		
		Allocat	ed Dema	ind Total		500		
C _{TOT} - DCC's Total Capacity				500				
(NB excluding Dormant Demand)								
S1SP (y)	1				2			
totS1SP(y) - S1SP capacity		500			500			
SMSO(x)		1	2	3	3 4			
totSMSO(x) - SMSO capacity	2	50	50 250 500		500)		
Responsible Supplier (i)	1	2	3	4	5	6	7	
d(y,x,i) - Energy suppliers' demand	152	30	75	172	77	99	125	
fc(y,x,i) - Flat Scaling Allocation	50	30	50	50	50	50	50	
wc(y,x,i) - Demand Weighted Allocation	44	0	11	53	12	21	32	
c(y,x,i) - Total Commitment Allocation	94	30	60	102	61	71	82	
Percentage of reduction	(38%)	0%	(20%)	(41%)	(21%)	(28%)	(34%)	

NB all numbers are "SMETS1 Installations".

The data is illustrative and has some adjustments for rounding.

Figure 3 – SCENARIO 2 – Scaling above – DCC Reduced Capacity

6.3. S1SP Reduced Capacity

Building on the Minimum Allocation

DCC Public

Page 12 of 19 DCC Public : Migration Scaling Methodology V4.0 (draft for consultation)

Company inimum allocation is reduced down from 100 to 78. for S1SP(1).

D _{MIN} -N	Ainimum	demand th	reshold p	arameter		100	
С _{тот} - DCC's Total	Capacity	(excluding	Dormant	Demand)		250	
			Tota	l Demand		1,100	
				Shortfall?		YES	
	AD _{MIN} - Adjusted Minimum						
		0					
		Alloc	ated Dem	and Total		250	
Responsible Supplier	1	2	3	4	5	6	7
d_i - Energy suppliers' demand	640	294	1	150	2	6	7
fc _i - Flat Scaling Allocation	78	78	1	78	2	6	7
Remaining Demand	562	216	0	72	0	0	0
WC _i - Demand Weighted Allocation	0	0	0	0	0	0	0
C _i - Total Commitment Allocation	78	78	1	78	2	6	7
Percentage of reduction	(88%)	(73%)	0%	(48%)	0%	0%	0%
NB all numbers are "SMETS1 Install	ations ". The	e data is illust	rative and h	as some adju	stments for	rounding.	

D _{MIN} -Min	imum de	mand thre	eshold pa	arameter		50			
			Total	Demand		730			
		Allocat	ed Dema	and Total		500			
C _{TOT} - DCC's Total Capacity				500					
(NB excluding Dormant Demand)				500					
S1SP (y)									
totS1SP(y) - S1SP capacity		75				500			
SMSO(x)		1	2	3	3 4				
totSMSO(x) - SMSO capacity	25	50	250	50	00 50		500		
Responsible Supplier (i)	1	2	3	4	5	6	7		
d(y,x,i) - Energy suppliers' demand	152	30	75	172	77	99	125		
fc(y,x,i) - Flat Scaling Allocation	25	25	25	50	50	50	50		
wc(y,x,i) - Demand Weighted Allocation	0	0	0	101	22	41	62		
c(y,x,i) - Total Commitment Allocation	25	25	25	151	72	90	112		
Percentage of reduction	(84%)	(17%)	(67%)	(12%)	(6%)	(9%)	(10%)		

NB all numbers are "SMETS1 Installations".

The data is illustrative and has some adjustments for rounding.

Figure 4 - SCENARIO 3 - Minimum Allocation Reduced

6.4. SMSO Reduced Capacity

The final scenario within Figure 5 also includes a reduced SMSO capacity for SMSO(4).

DCC Public

Data

Page 13 of 19DCC Public : Migration Scaling Methodology V4.0 (draft for consultation)

	Data							
	Communications D _{MIN} -Mini	imum de	mand thr	eshold pa	arameter		50	
\mathcal{N}	Company			Total	Demand		730	
	. ,		Allocat	ed Dema	and Total		334	
	C _{TOT} - DCC's Total Capacity				500			
	(NB excluding Dormant Demand)				500			
	S1SP (y)		1				2	
	totS1SP(y) - S1SP capacity		75			50	00	
	SMSO(x)		1	2		3	4	
	totSMSO(x) - SMSO capacity	2	50	250	50	00	10	
	Responsible Supplier (i)	1	2	3	4	5	6	7
	d(y,x,i) - Energy suppliers' demand	152	30	75	172	77	99	125
	fc(y,x,i) - Flat Scaling Allocation	25	25	25	50	50	5	5
	wc(y,x,i) - Demand Weighted Allocation	0	0	0	122	27	0	0
	c(y,x,i) - Total Commitment Allocation	25	25	25	172	77	5	5
	Percentage of reduction	(84%)	(17%)	(67%)	0%	0%	(95%)	(96%)

NB all numbers are "**SMETS1 Installations**".

The data is illustrative and has some adjustments for rounding.

Figure 5 – SCENARIO 3 - Minimum Allocation Reduced

7. Implementation

This Section sets out the regime for the submission of the Daily Migration Demand to the DCC and the reporting of the Daily Migration Demand Commitment to the Responsible Supplier.

Each week each Responsible Supplier can submit a Daily Migration Demand for each relevant SMSO by uploading a Comma Separated Value (CSV) file, specified in Section 8, to DCC SharePoint Folder: <SEC Parties>/SMETS1 Migration/ Notifications/Outbox by 10:00 each Tuesday.

Where a Daily Migration Demand request cannot be processed due to errors (e.g. invalid EUI-64 Number), DCC shall use the submission from the previous Migration Week pertaining to that Responsible Supplier consistent with Clause 4.9 of the TMAD. For clarity, if the Responsible Supplier has not previously submitted a Daily Migration Demand for the previous Migration Week, then that Responsible Supplier shall not be allocated with any Daily Migration Demand Commitment capacity for the Migration Week in question.

If a supplier does not wish to Migrate any SMETS1 Installations in a Migration Week, the supplier should submit a zero Daily Migration Demand request for the Migration Week in question. If not DCC shall use the submission from the previous Migration Week pertaining to that Responsible Supplier consistent with Clause 4.9 of the TMAD.

The CSV file can be prepared; either by using the Excel Macro Enabled Workbook accompanying this document or exported from an internal system within the Responsible Supplier's information technology landscape. The CSV specification has been defined in Section 8 of this document.

The DCC does not require the submitted CSV files to be digitally signed.



Corputation of CSV file will be processed, should the Responsible Supplier make Corputation submissions for the same processing week.

Submissions made after 10:00 on Tuesday will be ignored, the DCC will revert to the latest submission made prior to 10:00 or if no new submission has been made, to processing the previous submission as per Clause 4.9 of the TMAD.

Upon receipt of the data the DCC will apply the allocation algorithm, as described above and produce the output files.

The DCC will upload the Migration Demand Commitment CSV file, referred to in Section 9, to <SEC Parties>/SMETS1 Migration/ Notifications/Inbox by 10:00 on the following Tuesday.

8. Macro Enabled Microsoft Excel Workbook

The solution created for the provision of Daily Migration Demand is a Macro Enabled Microsoft Excel Workbook titled SMETS1 Migration Demand Template v1.0.xlms, which accompanies this document as a separate Excel file.

A workbook should be completed for each Responsible Supplier's SMSO.

When using this spreadsheet solution, the Responsible Supplier will need to enable macros with Microsoft Excel to permit it file to operate as designed.

The following instructions, with appropriate screenshots, describe how to complete the Daily Migration Demand template for a Migration Week.

Open workbook with macros enabled and input data into blue coloured cells, as in the example shown below. Note, the SEC Party ID, EUI-64 number, week starting date and SMSO are mandatory. You may submit up to a maximum of twenty-five rows for each Electricity Distributor demand, as appropriate.

Data Communicat Company	ions							Generate (CSV
SMETS1 Migratic	on Demand Template	v1.0							
SEC Party ID:	AAA123								
EUI-64 Number:	70-B3-D5-1F-30-00-A0-08								
SMSO:	CGI – Instant Energy								
Week Starting (Mon):	21 January 2019								
Daily data must begin at row 13	and be within the blue cell range	Electricity Distributor	MON	TUE	WED	THU	FRI	SAT	SUN
		10 Eastern England	2,000	1,000	3,400	2,350	1,100	0	(
		12 London	500	600	450	400	350	100	(

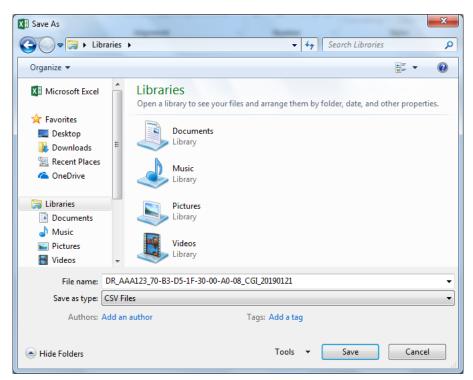
DCC Public

Page 15 of 19 DCC Public : Migration Scaling Methodology V4.0 (draft for consultation)

Communicat Company	ions							Generate	csv
SMETS1 Migratio	on Demand Template	v1.0					_		
SEC Party ID:	AAA123								
EUI-64 Number:	70-B3-D5-1F-30-00-A0-08								
EUI-64 Number: SMSO:	70-B3-D5-1F-30-00-A0-08 CGI – Instant Energy								
SMSO: Week Starting (Mon):	CGI – Instant Energy	Electricity Distributor	MON	TUE	WED	THU	FRI	SAT	<u>sı</u>
SMSO: Week Starting (Mon):	CGI – Instant Energy 21 January 2019	Electricity Distributor	<u>MON</u> 2,000	1,000	3,400	<u>THU</u> 2,350	1,100	0	<u>SL</u>
SMSO: Week Starting (Mon):	CGI – Instant Energy 21 January 2019								<u>SU</u>
SMSO: Week Starting (Mon):	CGI – Instant Energy 21 January 2019	10 Eastern England	2,000	1,000	3,400	2,350	1,100	0	<u>su</u>

Figure 4 – SCREENSHOT 1 – Migration Excel Template

On completion of data input click Generate CSV file button. Provided data passes internal validation you will be provided with standard Excel file save dialog box. Use this to navigate to the folder you want to save output CSV file to (see below). Note, the CSV file name is automatically created, which should not be altered (see Figure 5 and paragraph 46 for file naming convention). For clarity, if the Daily Migration Demand is submitted to DCC with an invalid CSV file name, the whole file will be rejected.



DCC Public

Communi		-	Name of Street	×
Company	C→ C		✓ 4 Search	h Libraries 🔎
	Organize 🔻			u= ▼ (2)
	Image: Microsoft Excel ★ Favorites ■ Desktop ▶ Downloads Image: Microsoft Excel ■ Desktop ▶ Downloads Image: Microsoft Excel ■ Desktop ▶ Downloads Image: Microsoft Excel ■ Documents ▶ Music ■ Pictures Image: Videos	Libraries Open a library to see your files and Library Music Library Pictures Library Videos Library	nd arrange them by folder, d	late, and other properties.
	File name: DR_AAA Save as type: CSV File Authors: Add an a		ags: Add a tag	ve Cancel

Figure 5 – SCREENSHOT 2 – Migration Excel Template

For Responsible Suppliers who prefer to create their own CSV files a file specification is given below.

A CSV file is created by each Responsible Supplier, containing a row for each Electricity Distributor, as required. The file specification is given in the following text and file layout table below:

RECORD/FIELD NAME	OPTIONALITY	FIELD TYPE	FIELD LENGTH	DESCRIPTION
File type Indicator	Mandatory	Char	2	Set to 'DR' indicates this file contains demand requirement data.
SEC Party ID	Mandatory	Text	6	6-characters value. "AAA123"
EUI-64 Number	Mandatory	Text	23	Must be a valid EUI-64 number for the Responsible Supplier in EUI-64 format with hyphen in between. "A1-B2-C3-D4-E5-F6-A7-B8"
SMSO	Mandatory	Char	3	BRG – British Gas CGI – Instant Energy DXC – DXC Technology EDM – EDMI

DCC Public

Page 17 of 19 DCC Public : Migration Scaling Methodology V4.0 (draft for consultation)

RECORD/FIELD NAME	OPTIONALITY	FIELD TYPE	FIELD LENGTH	DESCRIPTION
				MDS – Morrison Data Service SCM – Secure Meters TRL – Trilliant
Week starting (Mon)	Mandatory	Date	8	Must be valid Monday date. date format YYYYMMDD
Electricity Distributor	Mandatory	Integer	2	Valid values: 10 to 32 inclusive and 35.
Mon	Optional	Integer	MAX 8	Blank or zero or positive integer
Tue	Optional	Integer	MAX 8	
Wed	Optional	Integer	MAX 8	
Thu	Optional	Integer	MAX 8	
Fri	Optional	Integer	MAX 8	
Sat	Optional	Integer	MAX 8	
Sun	Optional	Integer	MAX 8	
Creation Date	Mandatory	Date	8	System date of file creation. Format: YYYYMMDD
Creation Time	Mandatory	Time	8	System time of file creation. Format: hh:mm:ss

Figure 6 – CSV Input File Specification

Output CSV files are named according to the following convention:

(file type indicator)_(SECPartyID)_(EUI64 number)_(SMSO)_(week starting date (YYYYMMDD)).csv

e.g. DR_AAA123_70-B3-D5-1F-30-00-A0-08_CGI_20190121.csv

An example CSV file DR_AAA123_70-B3-D5-1F-30-00-A0-08_CGI_20190121.csv accompanies this document and represents a supplier with two Electricity Distributors demand requests.

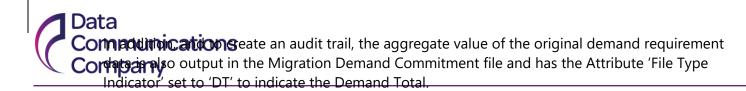
9. Migration Demand Commitment File

The Daily Migration Demand files provided by Responsible Suppliers to DCC are consumed by the migration allocation process. On completion a Migration Demand Commitment file is created for each valid Daily Migration Demand file supplied, detailing the allocation made by DCC for each day of the Migration Week being considered and for each SMSO.

The CSV file name for the Migration Demand Commitment shall be identical to the Daily Migration Demand CSV file name, as specified in paragraph 46 above, except the first two characters is set to 'DC' to indicate demand commitment data.

The format of the Migration Demand Commitment file is identical to the Daily Migration Demand file, as specified in paragraph 45 above, except the Attribute 'File Type Indicator' is set to 'DC' to indicate demand commitment data and the data is aggregated by Electricity Distributor.

DCC Public



An example of a Migration Demand Commitment file accompanies this document: DC_AAA123_70-B3-D5-1F-30-00-A0-08_CGI_20190121.csv.

DCC Public

Page 19 of 19 DCC Public : Migration Scaling Methodology V4.0 (draft for consultation)

19